VCF Program Statistics

(Represents activity through the end of the day on September 8, 2014)

Eligibility Statistics

The VCF has issued decisions on 7,909 claims, over 86% of the eligibility claims that are ready for decision. Of the 16,449 Eligibility Forms that have been submitted, 7,314 claims (44%) cannot be decided at this time because they either (i) do not contain a signed authorization giving the VCF legal authority to process the claim or (ii) are missing other information needed to establish eligibility. When required information is missing from a claim, the VCF will notify the claimant or his or her attorney that information is missing from the claim and provide guidance on obtaining and submitting the required information. Among the total Eligibility Forms submitted to date, 14,251 claimants (87%) are represented by attorneys.

Of the 9,111 claims that are ready for review, 7,885 claims (86%) have been found eligible. The remaining 1,226 claims (13%) are currently under review to confirm that all statutory requirements have been met.

The tables below and on the next page show the status of Eligibility Forms received. Table 1 has been updated from the last status report to include information by type of claim form filed — Personal Injury Eligibility Forms and Eligibility Forms for Deceased Individuals. Eligibility Forms for Deceased Individuals includes only those claimants who died of causes directly related to their 9/11 eligible condition.

Table 1: Status of Eligibility Forms Received

ELIGIBILITY FORMS		
TOTAL Eligibility Forms	16,449	
Eligibility Claims That Can be Decided	9,111	55.4%
Personal Injury Claims	9,079	
Claims for Deceased Individuals	32	
Eligibility Decisions Rendered – Approved	7,885	86.5%
Personal Injury Claims	7,865	
Claims for Deceased Individuals	20	
Eligibility Reviews in Progress	1,226	13.5%
Eligibility Decisions Rendered – Not Eligible	24	0.26%
Personal Injury Claims	23	
Claims for Deceased Individuals	1	
Eligibility Claims that Cannot be Decided Now	7,314	44.5%
Claims missing signed Exhibit A – which allows the VCF to obtain information about eligible conditions	1,297	17.7%
Claims missing requested information regarding presence at a 9/11 site, lawsuit resolution, or additional medical documentation and/or claims pending WTC Health Program review	2,318	31.7%
Claimants who do not appear to have an eligible condition and have not responded to requests for additional medical documentation	3,699	50.6%

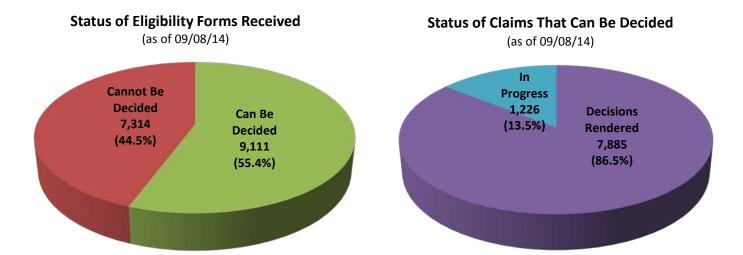
¹ The VCF cannot take action on a claim until the following requirements are met: (1) an Eligibility Form is submitted; (2) properly signed authorizations are submitted to allow the VCF to obtain and review information specific to the claim; and (3) the claimant has at least one eligible condition verified by the WTC Health Program either through direct treatment by the WTC Health Program or by providing required information from a treating physician outside of the WTC Health Program (or the claimant has a traumatic injury or an injury that was recognized as eligible in VCF1).

Table 2 provides additional information on the categories of conditions associated with the "Eligibility Claims That Can be Decided." The breakdowns are based on conditions certified by the WTC Health Program.

Table 2: Eligibility Claims by Category of Condition

ELIGIBILITY FORMS	TOTAL	Claims with Cancer as the only Condition	Claims that do not include Cancer as a Condition	Claims with both Cancer and Non-Cancer Conditions
Eligibility Claims That Can be Decided	9,111	516	7,784	811
Eligibility Decisions Rendered – Approved	7,885	403	6,785	697
Eligibility Decisions Rendered – Not Eligible*	9		9	

^{*} Only includes claims deemed not eligible that had an eligible condition.



Compensation Statistics

Once a claimant is deemed eligible, the VCF begins review of the claimant's Compensation Form to determine how much compensation the claimant is entitled to receive from the Fund. So far, the VCF has received Compensation Forms for approximately half of the claims that have been found eligible. As with the Eligibility Form, the VCF is not able to take action on a claimant's Compensation Form without a signed authorization. Of the 6,626 total Compensation Forms received, 4,556 (69%) are for claimants who have been deemed eligible. Of those with eligibility approved, 3,118 (68%) have the signature documents and supporting information that is necessary to begin review. The remaining claims cannot be reviewed at this time either because they are missing the required signed authorization or other required information. When required information is missing from a claim, the VCF will notify the claimant or his or her attorney that information is missing from the claim and provide guidance on obtaining and submitting the required information.

Among claims with submitted documentation, the VCF has issued decisions on 1,843 claims (59%). The remaining 1,275 are under review to determine whether the submitted documentation is sufficient to calculate compensation. Only when the VCF has received the necessary documentation, which includes documentation regarding the claimant's work capacity, compensation history, and relevant pension and other benefits, can the VCF calculate the appropriate compensation.

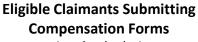
The tables below show the status of Compensation Forms received and decisions by category of eligible conditions. Statistics for Claims for Deceased Individuals includes only those claimants who died of causes directly related to their 9/11 eligible condition.

Table 3: Status of Compensation Forms for Eligible Claimants

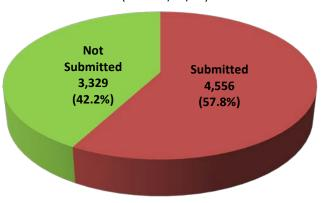
COMPENSATION FORMS		
TOTAL Compensation Forms	6,626	
TOTAL Compensation Forms from claimants who have been deemed Eligible	4,556	
Compensation Forms that Can be Reviewed – forms with proper signatures/exhibits that are under review to assess whether there is sufficient information to determine loss	3,118	68.4%
Personal Injury Claims	3,111	
Claims for Deceased Individuals	7	
Compensation Decisions Rendered	1,843	59.1%
Personal Injury Claims	1,840	
Claims for Deceased Individuals	3	
Compensation Reviews in Progress	1,275	40.9%
Compensation Forms Missing Required Information	1,438	31.6%

Table 4: Compensation Decisions by Categories of Conditions

COMPENSATION FORMS	TOTAL	Claims with Cancer as the only Condition	Claims that do not include Cancer as a Condition	Claims with both Cancer and Non- Cancer Conditions
Compensation Forms That Can be Reviewed	3,118	139	2,643	336
Compensation Decisions Rendered	1,843	57	1,627	159
Total Dollar Value before Proration	\$493,768,673.82	\$22,855,836.53	\$398,255,415.07	\$72,657,422.22

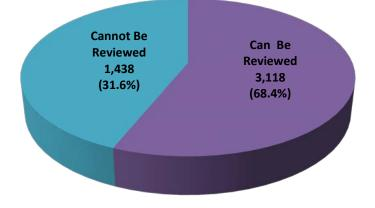


(as of 09/08/14)



Status of Compensation Forms Received

(as of 09/08/14)



The table below provides details on the compensation decisions. Statistics on the compensation amounts by claimant category are based on the category identified by the claimant at the time the Eligibility Form was submitted.

Table 5: Compensation Decisions Rendered

COMPENSATION DECISIONS RENDERED	Totals as of 9/08/14	Dollar Value before Proration	
Decisions Rendered	1,843	\$493,768,673.82	
Highest Amount		\$4,133,466.00	
Lowest Amount		\$10,000.00	
Mean Dollar Value		\$267,915.72	
Compensation Amounts by Self-Reported Claimant Category			
Responder-NYC	1,582	\$465,875,792.05	
Non-Responder NYC - cleaning or maintenance work	126	\$9,260,213.79	
Non-Responder NYC - other employment	104	\$15,631,320.70	
Resident within NYC zone	20	\$2,229,066.44	
Attend school/ childcare/ adult care facility	2	\$105,250.00	
NYC – Other Capacity*	4	\$160,000.00	
No Response	5	\$507,030.84	

^{*} Includes visitors, tourists, and any individual who was in the exposure zone during the relevant time period and is not included in another category.

Registration Information

In order to allow potential claimants to meet the deadlines established in the Zadroga Act even if they are uncertain whether they will eventually file a claim, the VCF allows individuals an opportunity to "register" with the Fund, thereby preserving the right to file a claim any time before the VCF closes to submissions on October 3, 2016. Registration does not create an obligation or commitment to file a claim, and the Special Master expects that a large percentage of registrations will not result in claims being filed as they are either duplicates or were created by individuals who will eventually decide not to file a claim. The table below shows the registration data. The number of Interim Registrations is applicable only to the October 3, 2013, filing deadline and therefore has not changed since the last report was published on July 3, 2014.

Table 6: Registration Information

REGISTRATIONS	
TOTAL Submitted Registrations The total number of complete registrations that have been submitted online or received in hard copy.	55,188
Interim Registrations The number of individuals who submitted an Interim Registration form or the equivalent information by email, fax or mail, or entered the equivalent information in the online system in order to meet the October 3, 2013 filing deadline.	6,649