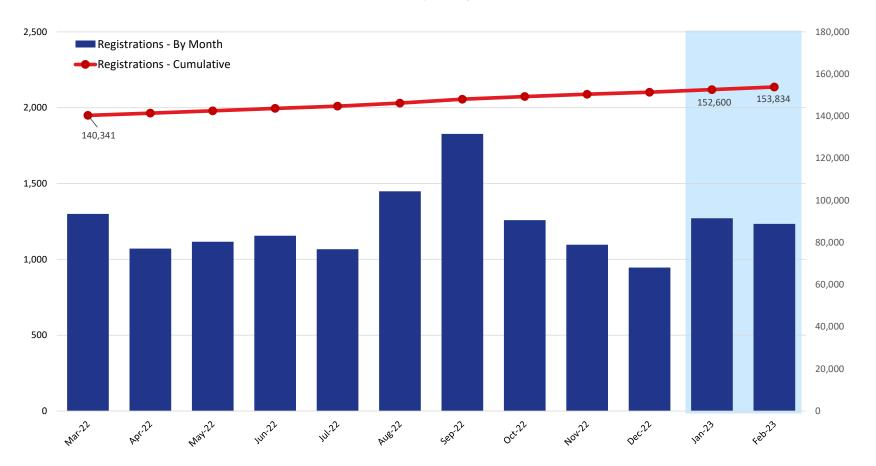


#### **Claim Review Timeline\***



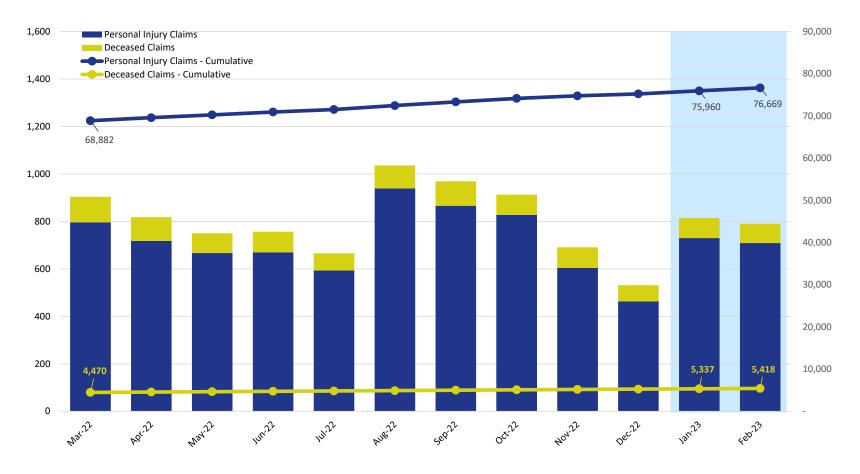
\* This timeline applies only to claims that are submitted in good order, meaning they have the required documents the VCF needs in order to determine the claimant's eligibility and calculate the award. Claims that are made inactive or placed on hold because they were not submitted with the required documents take significantly longer to review and are not reflected in this timeline.





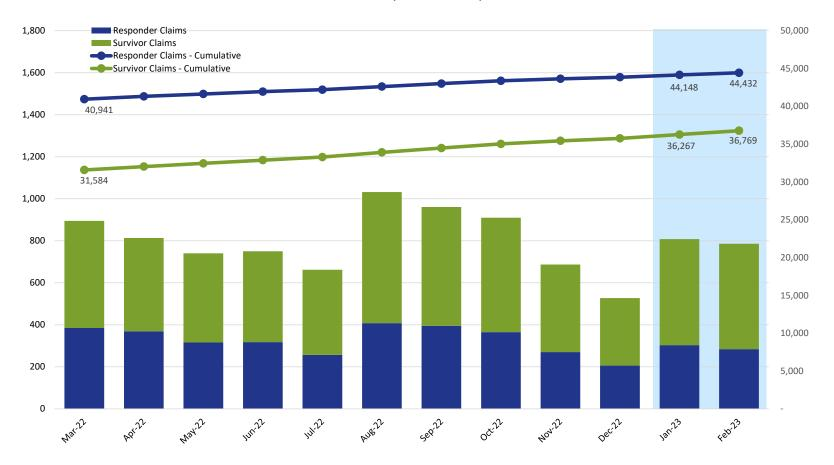
		2022											
	Mar	Apr	May	Jun	Jul	Aug	Sep	Oct	Nov	Dec	Jan	Feb	
<b>Registrations - By Month</b>	1,300	1,071	1,116	1,156	1,067	1,449	1,827	1,259	1,097	946	1,271	1,234	
<b>Registrations - Cumulative</b>	140,341	141,412	142,528	143,684	144,751	146,200	148,027	149,286	150,383	151,329	152,600	153,834	

#### Claims Submitted by Month: Personal Injury & Deceased

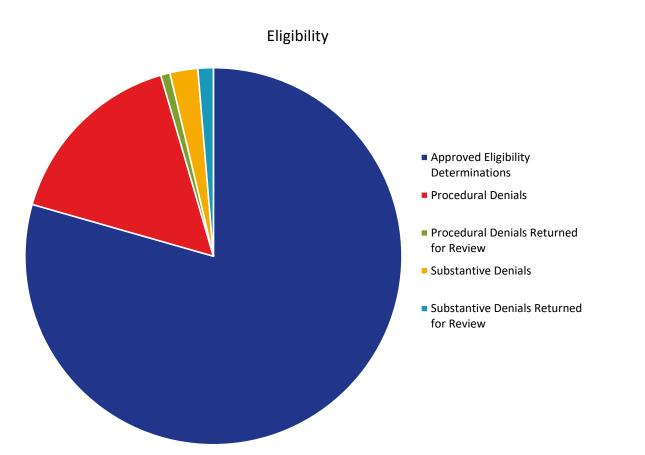


			2023									
	Mar	Apr	May	Jun	Jul	Aug	Sep	Oct	Nov	Dec	Jan	Feb
Personal Injury Claims	796	718	667	670	593	939	866	828	604	463	730	709
Deceased Claims	108	100	83	87	73	97	103	85	87	68	84	81
Unknown Claims	-	-	-	-	-	-	-	-	-	-	-	-
Claims - Cumulative	73,352	74,170	74,920	75,677	76,343	77,379	78,348	79,261	79,952	80,483	81,297	82,087

Claims Submitted by Month: Responder & Survivor

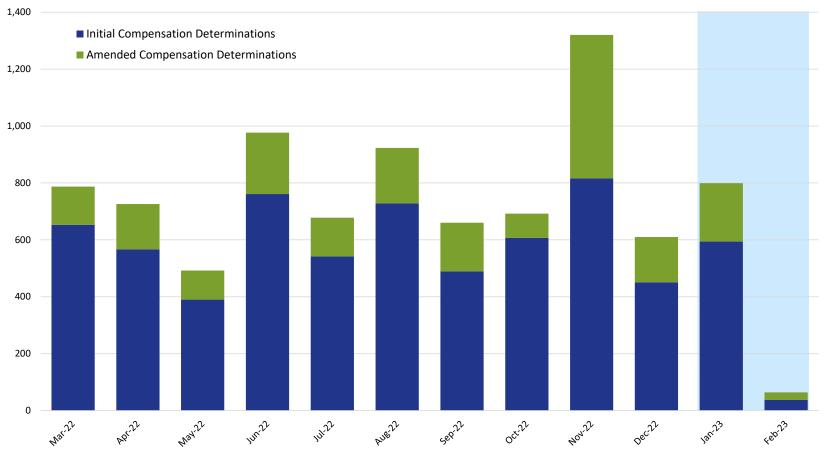


		2022											
	Mar	Apr	May	Jun	Jul	Aug	Sep	Oct	Nov	Dec	Jan	Feb	
Responder Claims	385	369	316	318	257	408	395	365	270	206	303	284	
Survivor Claims	510	444	424	432	405	624	566	545	417	321	505	502	
No Response Claims	9	5	10	7	4	4	8	3	4	4	6	4	
Claims - Cumulative	73,352	74,170	74,920	75,677	76,343	77,379	78,348	79,261	79,952	80,483	81,297	82,087	



			2023									
_	Mar	Apr	May	Jun	Jul	Aug	Sep	Oct	Nov	Dec	Jan	Feb
Approved Eligibility Determinations	44,862	45,426	45,876	46,712	47,263	48,048	48,597	49,252	50,063	50,470	51,187	51,741
Procedural Denials	7,838	7,978	8,041	8,179	8,264	8,289	8,366	8,775	9,396	9,927	10,374	10,461
Procedural Denials Returned for Review	387	392	396	402	403	403	407	423	444	500	511	517
Substantive Denials	1,281	1,290	1,305	1,330	1,345	1,363	1,376	1,409	1,442	1,455	1,483	1,558
Substantive Denials Returned for Review	413	434	467	514	545	592	616	675	723	762	841	862

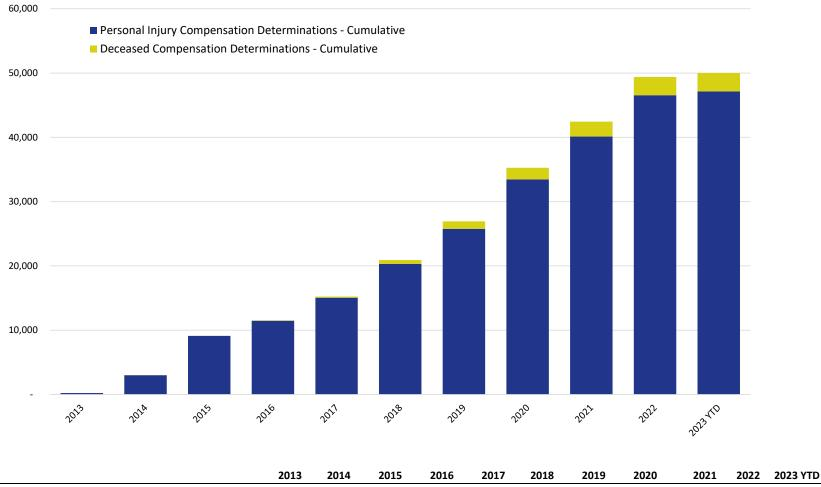
Compensation Determinations by Month: Initial & Amended



			2023									
	Mar	Apr	May	Jun	Jul	Aug	Sep	Oct	Nov	Dec	Jan	Feb
Initial Compensation Determinations	653	567	390	761	542	728	489	607	816	451	594	38
Amended Compensation Determinations	134	159	102	216	136	195	171	85	504	159	205	26

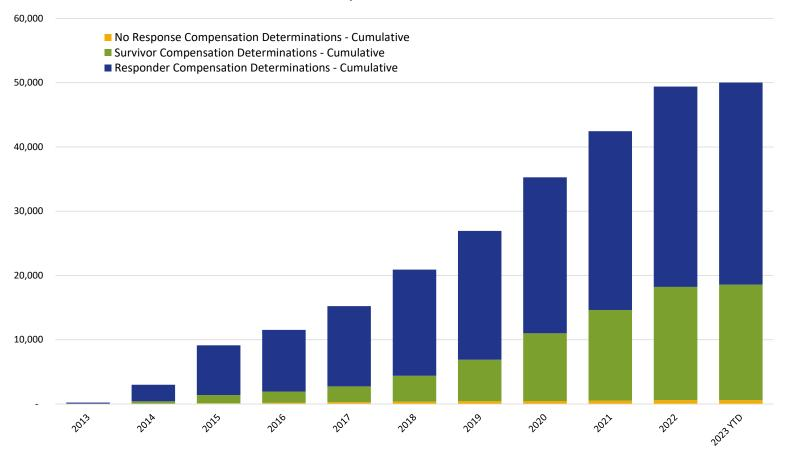
**NOTE:** This chart includes only those compensation determinations for which the claimant has been notified by the VCF in writing of the amount of their award. Once a claimant is notified, the determination is counted on this chart, but it is reflected in the month in which the award was finalized and deemed ready for final quality checks, not in the month in which the claimant was notified. The VCF process includes a series of quality checks that are completed before a claimant is notified. These quality checks may take several weeks or longer. This means that there are claims for which substantive review has been completed but they are not counted on this chart because the claimant has not yet been notified of the award. This also means that the monthly numbers shown here for prior months will change from one report to the next as claims completed in earlier months finish the quality check process and claimants are notified.

#### Cumulative Claims with Compensation Determinations Personal Injury & Deceased



Personal Injury Compensation Determinations - Cumulative	225	2,999	9,112	11,474	15,058	20,319	25,774	33,454	40,128	46,562	47,137
Deceased Compensation Determinations - Cumulative	-	8	20	54	183	595	1,161	1,812	2,316	2,824	2,881

#### Cumulative Claims with Compensation Determinations Responder & Survivor



	2013	2014	2015	2016	2017	2018	2019	2020	2021	2022	2023 YTD
Responder Compensation Determinations - Cumulative	218	2,579	7,739	9,595	12,491	16,512	20,032	24,269	27,827	31,170	31,449
Survivor Compensation Determinations - Cumulative	6	403	1,263	1,740	2,465	4,032	6,461	10,524	14,091	17,623	17,970
No Response Compensation Determinations - Cumulative	1	25	130	193	285	370	442	473	526	593	599